FHJS Friendology Forum

Whilst you are waiting for the talk to begin, please feel free to have a flick through the girls Friendology Journals.




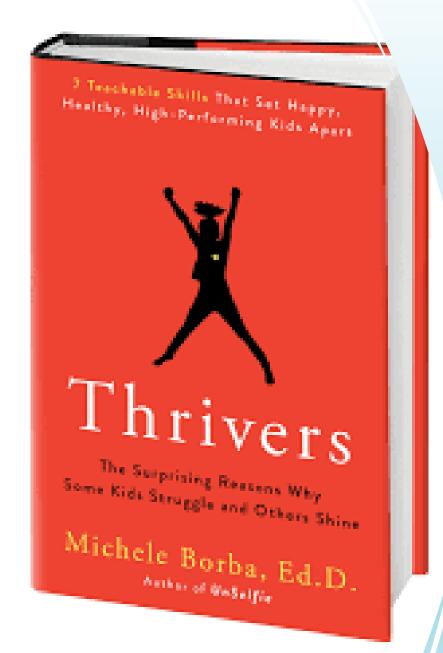
Friendology Journals

Year 1 and 2: Reflecting the concepts taught in Friendology, the Friendship Journal for this age group helps kids learn our core concepts in a fun and playful way. From colouring-in to word searches to matching activities, students apply their Friendship Ninja skills throughout the diary.

Year 3 & 4: We're bringing the concepts taught in Friendology to life in this Friendship Journal while, at the same time, helping this age group learn important organisational skills.

Year 5 & 6: Social-Emotional Learning meets Executive Functioning Skills with this annual planner. As always, everything we do is through the lens of friendship, so this Friendship Journal provides pupils with lots of opportunities to reflect on the concepts taught in Friendology.





Why We Chose Friendology

- Thrivers
- Continue to cultivate a culture of kindness in the school community
- Empowering the girls to deal with 'normal' conflicts
- Giving staff a vocabulary and strategies to support friendship development



CLICK TO PLAY VIDEO

The Impact Friendology Has Had in Our School

Girls using a common language to help solve friendship issues

Teachers feeling more empowered to work with conflict resolution

Girls having the confidence to solve conflict and manage friendship

Explicitly learning skills to make new friends and build stronger relationships



CLICK TO PLAY VIDEO

Lesson Structure and What We Are Teaching



YEARS 5&6: 1. Inner Ninja

6. Tricky Situations 7. Friendship Groups 8. Kind + Strong

TRICKY SITUATIONS:

Friendships Online

Saying No (Ways to Kindly Decline), Caught in the Middle, Gossip,





Overview

Snatching toys, feeling left-out, getting bossed around... Let's address some common, hot topics for kids this age!

Objective

This session highlights hot topics for this age group including: playdates & birthday parties, how to say "No!" in a kind way, and how to respond to feeling bossed around.




Selection of Lesson Videos

➤ Year 1 and 2: Tricky Situations

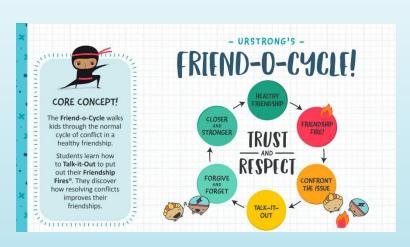
➤ Year 3 and 4: Friendship Fires

➤ Year 5 and 6: Friendship Groups





Language We Would Love You To Use At Home









Any Questions?

